Careers Guidance E-Pack

Labour market information by region

Quarter 4, 2018

National Careers Service

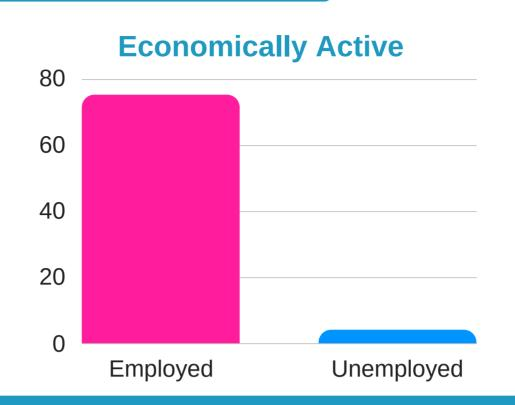
Helping you take the next step



Manchester, Staffordshire, Cheshire and Warrington

Employment

75.3% of people in this area are employed. **lower** than the UK average of 75.7%.



Unemployment

4.1% of people in this area are unemployed. The **same** as the UK average of 4.1%.



The average income is £27,539 a year



On average people in this area work **31.7** hours a week



Out of 12 regional areas, this area is the **5th** most productive

Growth in the Manchester, Staffordshire, Cheshire and Warrington area 115,000 86,250 57,500 28,750

+110,000 jobs by 2024 in this area

Sectors set to grow

Finance
Construction
Information Technology
Transport and Storage
Professional Services
Health and Social Work

Where are the most jobs now?



Retail



2024



Health and Social Care



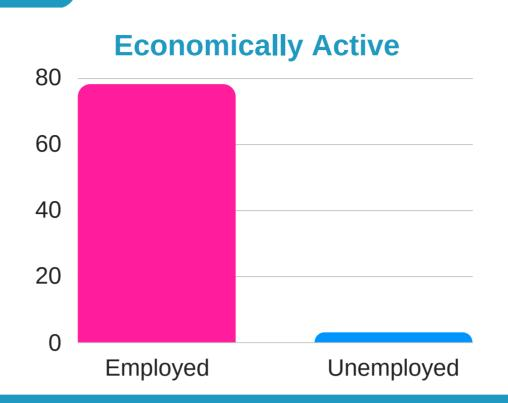
Manufactoring



East of England

Employment

78.2% of people in the East of England are employed. **Higher** than the UK average of 75.7%.



Unemployment

3% of people in the East of England are unemployed. Lower than the UK average of 4.1%.



The average income is £30,695 a year



On average people in the East of England work **32.2** hours a week



Out of 12 regional areas the East of England is the 4th most productive

Growth in the East of England



+88,000 jobs by 2024 in the East of **England**

Sectors set to grow

Health and Social Care Support Services Construction Wholesale and Retail **Information Technology Professional Services**

Where are the most jobs now?



Wholesale and Retail



Administration



Health and Social Care



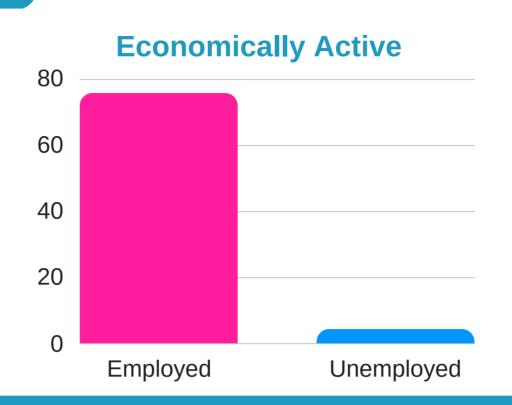
Professional, Scientific **And Technology**



East Midlands

Employment

75.8% of people in the East Midlands are employed. **Higher** than the UK average of 75.7%.



Unemployment

4.3% of people in the East Midlands are unemployed. **Higher** than the UK average of 4.1%.



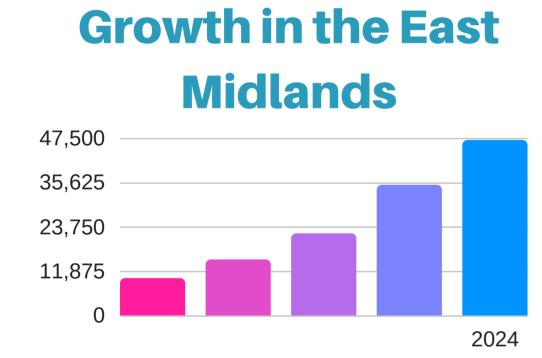
The average income is £27,554 a year



On average people in the East Midlands work **31.5 hours** a week



Out of 12 regional areas the East Midlands is the **9th** most productive




+47,000 jobs by 2024 in the East Midlands

Sectors set to grow

Construction
Wholesale and Retail
Health and Social Work
Support Services
Information and Technology

Where are the most jobs now?





Manufacturing



Health and Social Care



Education



South West

of **75.7%**.

Employment

78.7% of people in the SouthWest are employed.Higher than the UK average



Unemployment

3% of people in the South West are unemployed. **Lower** than the UK average of **4.1%**.



The average income is £27,955 a year

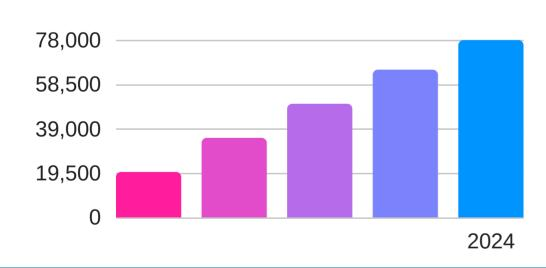


On average people in the South West work **30.9** hours a week



Out of 12 regional areas the South West is the **6th** most productive

Growth in the South West




+78,000 jobs
by 2024 in
the South West

Sectors set to grow

STEM
Health and Social Work
Construction
Professional Services
Wholesale and Retail

Where are the most jobs now?





Accommodation And Food Service



Health and Social Care



Education

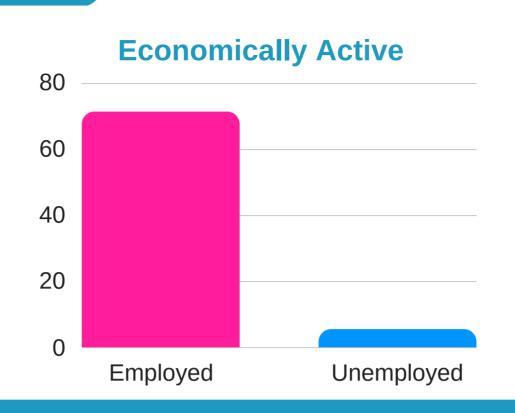


North East

Employment

71.4% of people in the North East are employed.

Lower than the UK average of **75.7%**.



Unemployment

5.5% of people in the NorthEast are unemployed.Higher than the UK average of 4.1%.



The average income is £26,603 a year

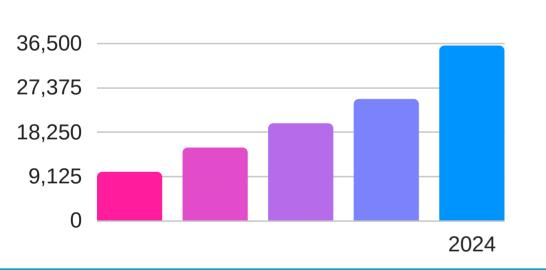


On average people in the North East work **31.3** hours a week



Out of 12 regional areas the North East is the **7th** most productive

Growth in the North East



+36,000 jobs by 2024 in the North East

Sectors set to grow

Teaching and Education
Health and Social Work
Information Technology
Professional Services
Construction
Finance and Insurance

Where are the most jobs now?



Wholesale and Retail



Manufacturing



Health and Social Care



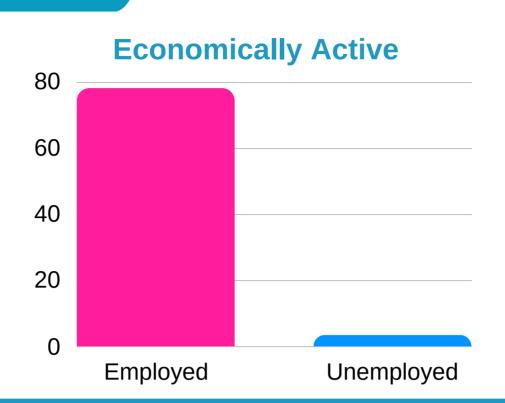
Education



South Central

Employment

78.2% of people in the South Central area are employed. **Higher** than the UK average of **75.7%**.



Unemployment

3.4% of people in the South Central are unemployed. Lower than the UK average of 4.1%.



The average income is £31,954 a year

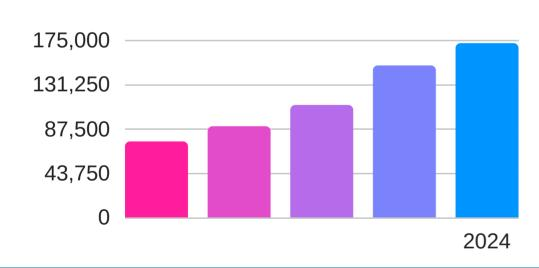


On average people in the South Central area work **31.4** hours a week



Out of 12 regional areas the South Central area is the **2nd** most productive

Growth in the South Central area



+172,000 jobs
by 2024 in
the South
Central area

Sectors set to grow

Support Services
Professional Services
Information and Technology
Construction
Health and Social Care

Where are the most jobs now?





Professional, Scientific and Technology



Health and Social Care

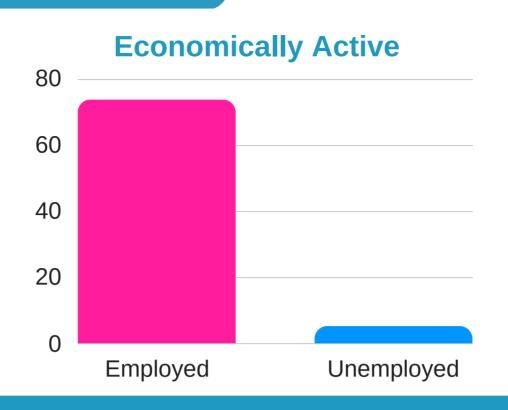




West Midlands

Employment

73.8% of people in the West Midlands are employed.Lower than the UK average of 75.7%.



Unemployment

5.2% of people in the WestMidlands are unemployed.Higher than the UK average of 4.1%.



The average income is £27,903 a year



On average people in the West Midlands work **31.7** hours a week



Out of 12 regional areas the West Midlands is the **8th** most productive



+88,000 jobs
by 2024 in
the West
Midlands

Sectors set to grow

Construction
Health and Social Work
Support Services
Transport and Storage
Professional Services

Where are the most jobs now?




Wholesale and Retail



Education



Health and Social Care



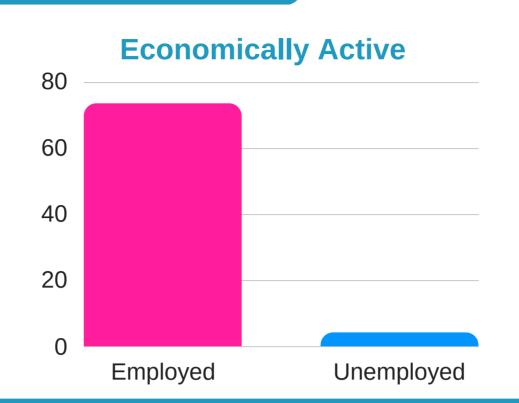
Manufacturing



Liverpool, Cumbria and Lancashire

Employment

75.3% of people in this region are employed.Lower than the UK average of 75.7%.



Unemployment

4.1% of people in this region are unemployed. The **same** as the UK average of **4.1%**.



The average income is £27,539 a year

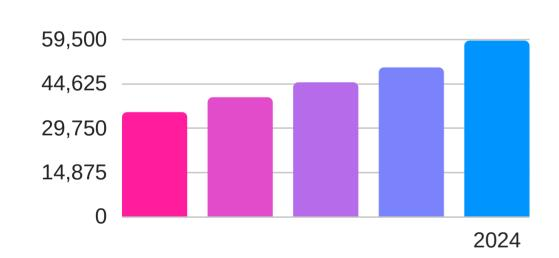


On average people in the Liverpool, Cumbria and Lancashire work **31.7** hours a week



Out of 12 regional areas Liverpool, Cumbria and Lancashire is the **5th** most productive

Growth in Liverpool, Cumbria and Lancashire



+59,000 jobs by
2024 in
Liverpool,
Cumbria and
Lancashire

Sectors set to grow

Health and Social Care
Professional Services
Support Services
Information Technology
Construction
Wholesale and Retail

Where are the most jobs now?



Wholesale and Retail



Health and Social Care





Manufacturing Administration

*LMI obtained from the Office for National Statistics and Gov.uk. Last updated January 2019



London

Employment

75.5% of peoplein London are employed.Lower than the UK average of 75.7%.



Unemployment

4.7% of people in London are unemployed.

Higher than the UK average of **4.1%.**



The average income is £34,881 a year

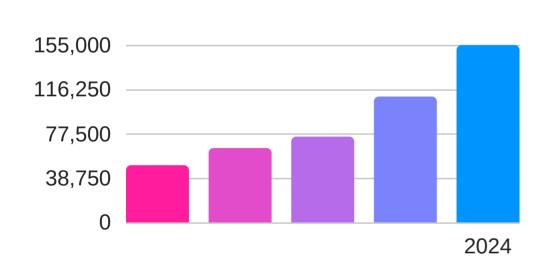


On average people in London work **33.5** hours a week



Out of 12 regional areas London is the **most** productive area

Growth in London



+155,000

jobs by 2024 in

London

Sectors set to grow

Professional Services
Information Technology
Health and Social Work
Construction
Finance and Insurance


Where are the most jobs now?



Wholesale and Retail



Administration



Science and Technology



Health and Social Care

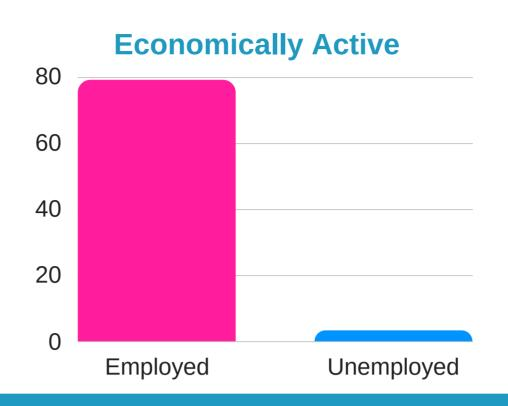


South East

Employment

78.2% of people in the South East are employed.

Higher than the UK average of 75.7%.



Unemployment


3.4% of people in the SouthEast are unemployed.Lower than the UK average of4.1%.



The average income is £31,954 a year



On average people in the South East work **31.4** hours a week



Out of 12 regional areas the South East is the **2nd** most productive

Growth in the South East 115,000 86,250

115,000 86,250 57,500 28,750 0 +110,000 jobs
by 2022 in
the South
East

Sectors set to grow

Construction
Health and Social Work
Professional Services
Wholesale and Retail
Support Services
Transport and Storage

Where are the most jobs now?



Wholesale and Retail



Health and Social Care



Professional, Scientific and Technology



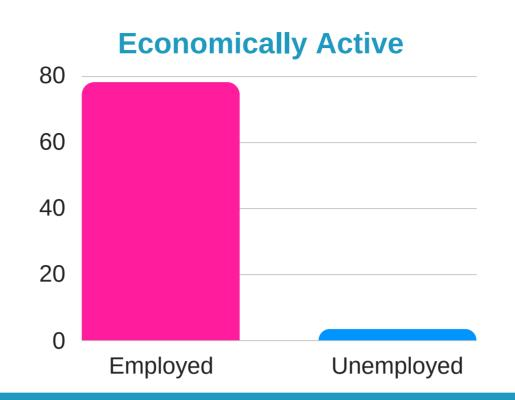
Education



Thames Valley

Employment

78.2% of people in the Thames Valley region are employed. **Higher** than the UK average of **75.7%**.



Unemployment


3.4% of people in the Thames Valley are unemployed. **Lower** than the UK average of **4.1%**.



The average income is £27,955 a year

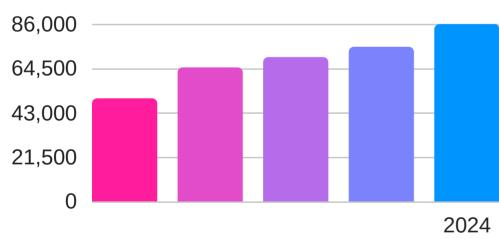


On average people in the Thames Valley region work **30.9** hours a week



Out of 12 regional areas the Thames Valley region is the **2nd** most productive

Growth in the Thames Valley region




+86,000 jobs by 2024 in the Thames Valley region

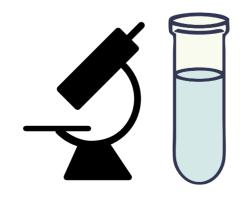
Sectors set to grow

Construction
Information Technology
Professional Services
Support Services
Health and Social Work
Wholesale and Retail

Where are the most jobs now?



Accommodation and Food Service



Science and Technology



Health and Social Care



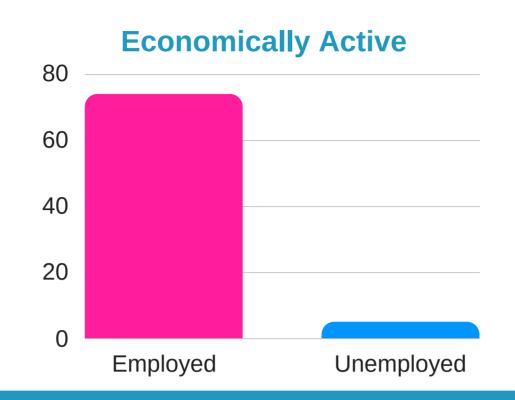
Wholesale and Retail



Yorkshire and Humber

Employment

74.1% of people in Yorkshire and Humber are employed. **Lower** than the UK average of **75.7%**.



Unemployment

4.7% of people in Yorkshire and Humber are unemployed. **Higher** than the UK average of **4.1%**.



The average income is £27,086 a year

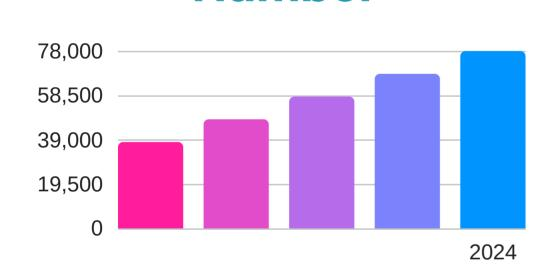


On average people in Yorkshire and Humber work **31.4** hours a week



Out of 12 regional areas Yorkshire and Humber is the **10th** most productive

Growth in Yorkshire and Humber



+78,000 jobs
by 2024 in
Yorkshire and
Humber

Sectors set to grow

Health and Social Work
Professional Services
Construction
Information Technology
Transport and Storage
Wholesale and Retail

Where are the most jobs now?







